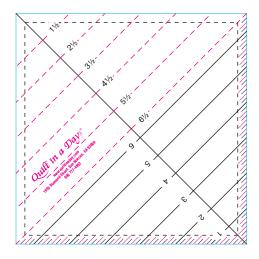
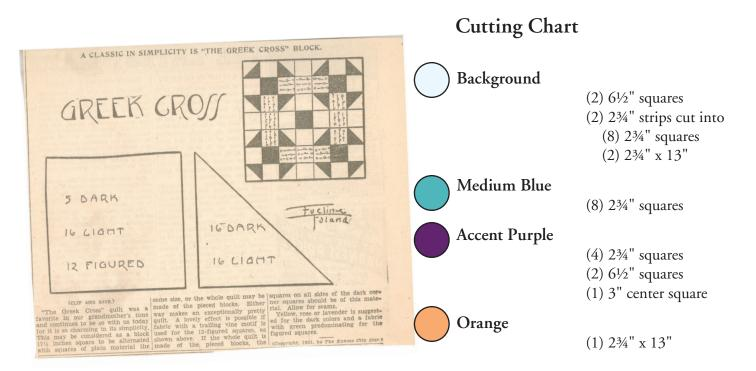
Quilt in a Days Block Seven ••• Greek Cross

6¹/₂" Triangle Square Up Ruler






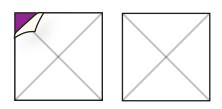


Make (16) Pieced Triangle Squares

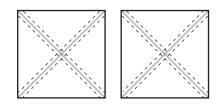
1. Layer the (2) 6¹/₂" x 6 ¹/₂" Background and Accent Purple squares right sides together.



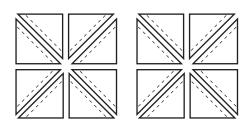
2. Draw two diagonal lines in each square.



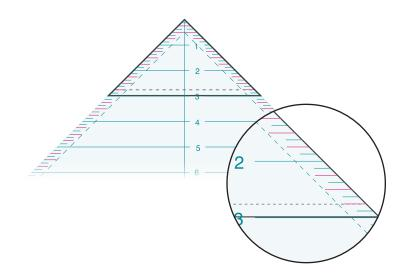
3. Sew ¼" from both sides of the diagonally drawn lines.



4. Cut on all drawn lines and in half vertically and horizontally.



5. Square up patches to 2³/₄" using the 6¹/₂" Triangle Square up Ruler. Trim off tips and press seams towards the Purple.

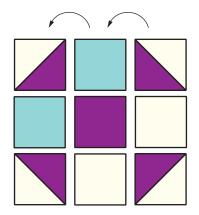


6. Trim tips.

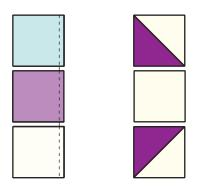


Making the Four Corner Patches

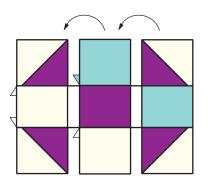
 Layout (4) 2³/₄" Pieced Triangle Squares, (2) 2³/₄" Background Squares, (2) 2³/₄" Medium Blue Squares and (1) Center Purple Square. Place (4) in each stack.

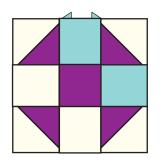


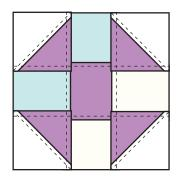
2. Sew to complete the Rows. Press seams away from the Pieced Triangle Squares and also away from the Middle Square.



3. Sew the Rows together and press seam toward the Middle Row.

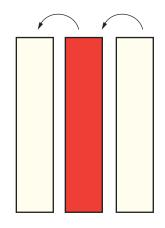




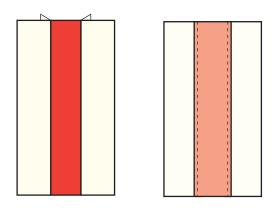


Making the Lattice

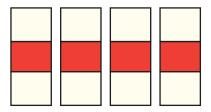
 Sew (1) 2³/₄" x 13" Background Strip to each side of the Orange 2³/₄" x 13" strip.



2. Press Seams away from the Orange.

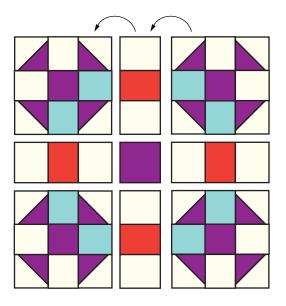


3. Cut Strip set into (4) 3" segments.



Finishing the Block

1. Lay out all the Patches to complete the Block.



2. Sew together and press seams towards the Lattice.

